

dimmer.

Excellent LED Drivers

Sino-US joint venture

40 Watt — LT40W Series VER A0

CONSTANT CURRENT WITH TRIAC/ELV DIMMABLE LED DRIVER

High-Performance TRIAC dimmable LED driver US & CN, LED Driver Class 2







Key Features

LT40W230 series ■ Drive Mode:

■ Technology: Active PFC 1-Stage Switch Mode.

■ Input Voltage: 230 VAC, With 230V AC Dimmer

40 Watt Max. ■ Output Power:

Trailing Edge & Leading Edge AC Dimmer ■ AC Dimmer:

■ Dimming Range: Smooth & Continuous Dimming from 10% to 100%.

220 to 277 VAC, 50/60Hz, no dimmer

LT series driver is a high-performance TRIAC dimmable LED driver that provides smooth, continuous <10% dimming for virtually any LED fixture. It is the most versatile LED driver offered today due to its compatibility with a wide variety of LED arrays, for almost all of trailing edge & leading edge AC

■ Efficiency: Up to 87%.

■ Warranty: 5 years.



Unit	Inch	Millimeter
Case Length	3.78	96.00
Case Width	2.80	71.00
Case Height	1.26	32.00

Special Features

- Continuous dimming from 10% to 100%.
- Triac or phase cut dimming.
- Safety isolation between primary and secondary.
- A rated lifetime of 50,000 hours @ Tc = 80°C.
- Safety: UL8750, UL1310 Class 2, CSA22.2.
- EMC: FCC Part 15 Class B.
- Inrush Current Limiting Circuitry: AC Power Line: line to line 2 kV, eliminates circuit breaker tripping, switch arcing and relay failure.
- Plastic shell, Used with silicone potting.
- Meet the RoHs directive.
- IP65, NEMA4 compliant for Dry. Damp location.
- 100% performance tested with CHROMA 8000 system at YG factory.
- 100% burned in with program-control test system at YG factory, at 50 degrees ambient temperature.

40W Triac Dimming Part List

No.	Part Number	Input Voltage (with dimmer)	US Class 2	CN Class 2	Output Voltage Range	Output Constant Current Range	Current Accuracy	Power Factor	Output Power	Max. Eff.
1	LT40W230-114-C0350	220-230V	No	No	75~114Vdc	35-350mA	±5%	0.90	40W	87%
2	LT40W230-100-C0400	220-230V	No	No	66~100Vdc	40-400mA	±5%	0.90	40W	87%
3	LT40W230-89-C0450	220-230V	No	No	58~89Vdc	45-450mA	±5%	0.90	40W	87%
4	LT40W230-72-C0550	220-230V	No	No	48~72Vdc	55-550mA	±5%	0.90	40W	87%
5	LT40W230-54-C0700	220-230V	Yes	Yes	36~54Vdc	70-700mA	±5%	0.90	40W	86%
6	LT40W230-48-C0830	220-230V	Yes	Yes	32~48Vdc	80-830mA	±5%	0.90	40W	86%
7	LT40W230-36-C1100	220-230V	Yes	Yes	24~36Vdc	110-1100mA	±5%	0.90	40W	86%
8	LT40W230-30-C1300	220-230V	Yes	Yes	20~30Vdc	130-1300mA	±5%	0.90	40W	85%
9	LT40W230-24-C1670	220-230V	Yes	Yes	16~24Vdc	160-1670mA	±5%	0.90	40W	85%

Address: No. 575, 9F Gushu Road, Bao'an District, Shenzhen, Guangdong Province, China Phone: +86 755 61526800, +86 13501598118 Mr. Wu Fax: +85 755 61526820 +86 755 61526835, +86 13828702503 Miss Chen

Email: wgm@yg-driver.com Skype: yg-wgm Web: www.yg-driver.com 1/6

Product Release Date: 2017.03 Product Updates Date: 2018.06.04



Excellent LED Drivers Sino-US joint venture

40W Constant Current Part List

No.	Part Number	Input Voltage (no dimmer)	US Class 2	CN Class 2	Output Voltage Range	Output Constant Current	Current Accuracy	Power Factor	Output Power	Max. Eff.
1	LT40W230-114-C0350	220-277V	No	No	75~114Vdc	350mA	±5%	0.90	40W	88%
2	LT40W230-100-C0400	220-277V	No	No	66~100Vdc	400mA	±5%	0.90	40W	88%
3	LT40W230-89-C0450	220-277V	No	No	58~89Vdc	450mA	±5%	0.90	40W	88%
4	LT40W230-72-C0550	220-277V	No	No	48~72Vdc	550mA	±5%	0.90	40W	88%
5	LT40W230-54-C0700	220-277V	Yes	Yes	36~54Vdc	700mA	±5%	0.90	40W	87%
6	LT40W230-48-C0830	220-277V	Yes	Yes	32~48Vdc	830mA	±5%	0.90	40W	87%
7	LT40W230-36-C1100	220-277V	Yes	Yes	24~36Vdc	1100mA	±5%	0.90	40W	87%
8	LT40W230-30-C1300	220-277V	Yes	Yes	20~30Vdc	1300mA	±5%	0.90	40W	86%
9	LT40W230-24-C1670	220-277V	Yes	Yes	16~24Vdc	1670mA	±5%	0.90	40W	86%

Input Spsecifications

Parameter	Min.	Тур.	Max.	Notes / Conditions
Input Voltage	220 Vac		277 Vac	120, 230, 277 Vac Nominal Values.
Input Frequency	47 Hz	50/60 Hz	63 Hz	50/60 Hz Nominal.
Input AC Current			0.24 A	Measured at 230 Vac / 50Hz Input, Output Full Load.
Input AC Current			0.23 A	Measured at 277 Vac / 60Hz Input, Output Full Load.
Inrush Current (Peak)		25 A	35 A	Measured at 277 Vac / 60Hz Input, Output Full Load.
Leakage Current			700 µA	Measured at 277 Vac / 60Hz Input, Output Full Load.
THD			20%	Macausad at 220, 220 Vac Input > C00/ Load, 277 Vac Input > 000/ Load
Power Factor (PF)	0.90			Measured at 220, 230 Vac Input, ≥ 60% Load. 277 Vac Input, ≥ 80% Load.

Output Spsecifications

Parameter	Min.	Тур.	Max.	Notes / Conditions
DC Output Voltage	16V		114V	Measured at 220, 230, 277 Vac Input. The voltage is DC+ to DC
Output Power			40W	Measured at 220, 230, 277 Vac Input.
Flickering Index (lpk-pk)			30%	20MHz BW, Full load output in parallel with 0.1uF & 10uF CAP. Flickering Index is defined as [(lmax-lmin)/(lmax+lmin)] * 100%.
Line Regulation	-5%		+5%	Maximum over entire range of input voltage / output loads (any combination),
Load Regulation	-5%		+5%	and temperature range.
Turn-on Time		500ms	1000ms	From VAC turn-on until output current reaches 10% of nominal value. Output Full Load.
Turn-off Delay			1000ms	LED's not lit, No die glow.
Output Overshoot	-5%		+10%	Measured at 220, 230, 277 Vac Input, When power on or off.

Protection Spsecifications

Parameter	Min.	Тур.	Max.	Notes / Conditions
Output Over Voltage (OVP)		-	136V	No Damage. Auto recovery when the leads are open.
Output Short Circuit (SCP)				No Damage. Auto recovery after short is removed.

Dimming Spsecifications

Address: No. 575, 9F Gushu Road, Bao'an District, Shenzhen, Guangdong Province, China Phone: +86 755 61526800, +86 13501598118 Mr. Wu Fax: +85 755 61526820 +86 755 61526835, +86 13828702503 Miss Chen

Email: wgm@yg-driver.com Skype: yg-wgm

Product Updates Date: 2018.06.04 Web: www.yg-driver.com

2/6

Product Release Date: 2017.03



Sino-US joint venture

Items	Parameter	Min.	Тур.	Max.	Notes / Conditions
	Turn-on Time		1000 ms	3000 ms	At 10% dim level. This time is AC input to the DC 10% output current. Less than 1000ms, for most dimmer.
	Flickering Index			30%	Flickering Index is defined as [(Imax-Imin)/(Imax+Imin)] * 100%.
Phase cut	Output Current Range	10%		100%	CCR output.
Dimming	Shimmer			7%	Long Term Current Stability (Average can't vary by more than X% over 10s period).
	Dimming Curve Type		Similar to Log		Dim curve between max/min.
	Acoustic Noise			22 dB	Not to exceed at 1 ft at any dim level.

General Spsecifications

Parameter	Min.	Тур.	Max.	Notes / Conditions	
Cooling	Convection				
MTBF	560,000 hours		rs .	Measured at 230 Vac input, 100% Load and Tc=80° C	
Life Time		50,000 hours		(MIL-HDBK-217F).	

Environmental Spsecifications

Parameter	Min.	Тур.	Max.	Notes / Conditions
Case Temperature (Tc)	-30 °C		+90 °C	Measured at location specified on case.
Operating Temperature (Ta)	-30 °C		+55 °C	This is a reference range. Tc controls temperature range.
Storage Temperature (Ts)	-40 °C		+90 °C	Non operating temperature range.
Operating Humidity			95% RH	Relative Humidity. Non-condensing.
Vibration	5 Hz		55 Hz	1G, 10 minutes / 1 cycle, period 30 minutes, each along X, Y, Z axis.

Safety Compliance

Safety Category	Standards / Notes
UL / cUL	UL8750, UL1310 Class 2, CSA22.2.
Withstand Voltage	Input to Output: 2000 Vac.
Isolation Resistance	Input to Output: >10MΩ, 500Vdc @ 25°C, 70% RH.

EMC Compliance

EMI Category	Standards			
FCC	FCC 47CFR Part 15 Class B, ANSI C63.4: 2009.			
EMS Category	Notes Notes			
IEEE Std C62.41.2™-2002	Surge Immunity Test: ANSI C62.41 0.5 µs 100 kHz Ring, 2kV/0.2kA, L-N, L-G, LN-G (10 strikes) 1.2/50µs 8/20µs Combination, 2kV/0.5kA, L-N, L-G, LN-G (10 strikes)			

Note: the above test data are in the condition of 25 C ambient temperature, except for the marked temperature.

Address: No. 575, 9F Gushu Road, Bao'an District, Shenzhen, Guangdong Province, China Phone: +86 755 61526800, +86 13501598118 Mr. Wu Fax: +85 755 61526820 +86 755 61526835, +86 13828702503 Miss Chen

Email: wgm@yg-driver.com

Web: www.yg-driver.com Skype: yg-wgm

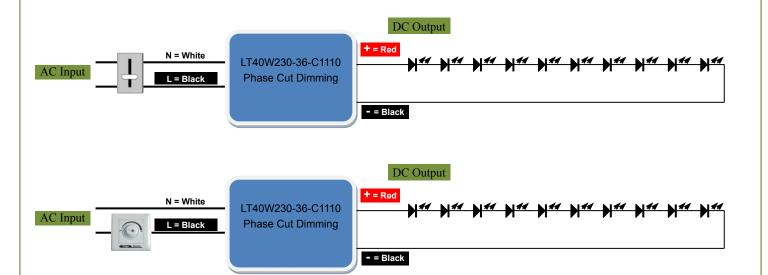
Product Release Date: 2017.03 Product Updates Date: 2018.06.04



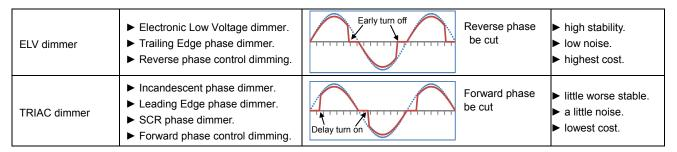
Typical Applications

LED Forward voltage: V_F = 3.0V~3.5V

■. Driver Phase Cut Dimming

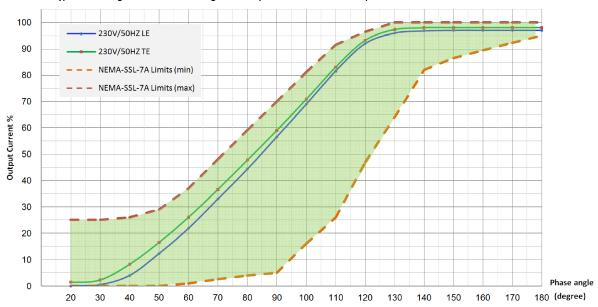


■. About Phase cut dimmer



Dimming Curve

Typical Dimming vs. Turn-on Phase angle of AC Input at 25 $^{\circ}\mathrm{C}$ Ambient Temp



Web: W

Address: No. 575, 9F Gushu Road, Bao'an District, Shenzhen, Guangdong Province, China Phone: +86 755 61526800, +86 13501598118 Mr. Wu Fax: +85 755 61526820 +86 755 61526835, +86 13828702503 Miss Chen

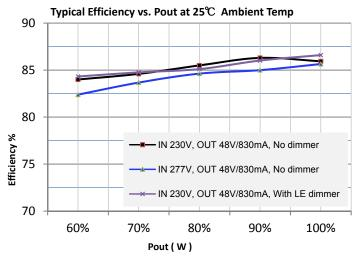
Email: wgm@yg-driver.com Skype: yg-wgm Product Updates Date: 2018.06.04

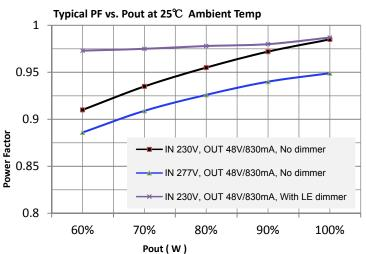
Product Release Date: 2017.03

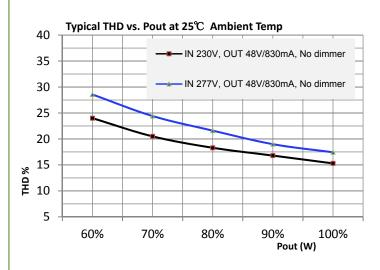


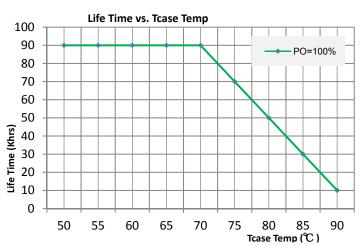
Sino-US joint venture

Characteristic Curve









Installation

Plastic shell.

This product has two Φ3.6mm mounting holes.

AC input for connection the two core ANSI/UL1015/AWG18 temperature 105 °C core copper wire connection.

Cable Length: 150mm, stripping on the tin: 10mm.

Where: L — Black wire, N — White wire.

DC output for connection the two core ANSI/UL1569/AWG18 temperature 105 °C core copper wire.

Cable Length: 150mm, stripping on the tin: 10mm.

Where: DC+ — Red. DC- — Black.

Order ID

P/N: LT40W230-36-C1110

Description: 40W, 36Vdc voltage max, constant current 1110mA, phase cut dimming mode.

Address: No. 575, 9F Gushu Road, Bao'an District, Shenzhen, Guangdong Province, China Phone: +86 755 61526800, +86 13501598118 Mr. Wu Fax: +85 755 61526820 +86 755 61526835, +86 13828702503 Miss Chen

+86 755 61526835, +86 13828702503 Miss Chen Email: wgm@yg-driver.com Skype: yg-wgm

Web: www.yg-driver.com

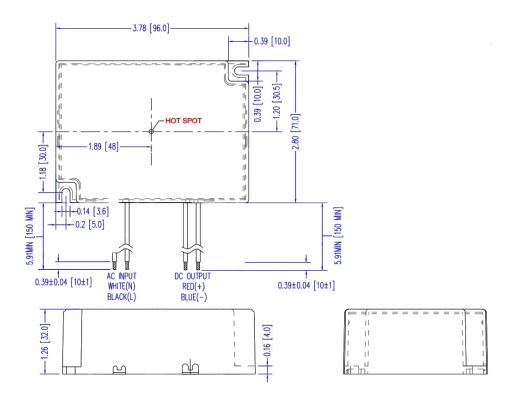
Product Release Date: 2017.03 Product Updates Date: 2018.06.04

5/6

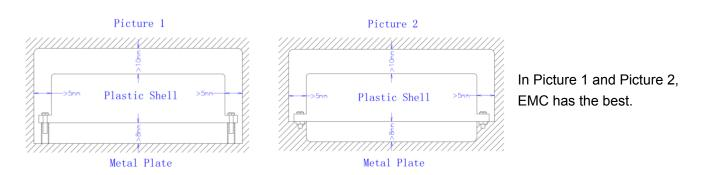


Sino-US joint venture

Product Size



Application note



Note:

- The independent LED drive conforms to the EMC standard. But it is not guaranteed to be qualified, when the drive is mounted in the LED lamp.
- Please forgive us for any discrepancy due to the update of the specifications or the upgrade of the product. If you need the latest information, please contact our marketing department.